


HO Bathtub Gondola w/Load

Announced 9.27.19

Orders Due: 10.25.19 ETA: September 2020

CP Rail







Era: 1978+

HO RTR Bathtub Gondola w/Load, CP Black #799677 ATH29600 ATH29601 HO RTR Bathtub Gondola w/Load, CP Black #1 (3) ATH29602 HO RTR Bathtub Gondola w/Load, CP Black #2 (3) ATH29603 HO RTR Bathtub Gondola w/Load, CP Black #3 (3)

Union Pacific*








Era: 2005+

ATH29605 HO RTR Bathtub Gondola w/Load, UP Black #1 (3) ATH29606 HO RTR Bathtub Gondola w/Load, UP Black #2 (3) HO RTR Bathtub Gondola w/Load, UP Black #3 (3) ATH29607










Era: 2005+

ATH29609 HO RTR Bathtub Gondola w/Load, UP MOW Green #1 (3) ATH29610 HO RTR Bathtub Gondola w/Load, UP MOW Green #2 (3) HO RTR Bathtub Gondola w/Load, UP MOW Green #3 (3) ATH29611

Procor









ATH29613

HO RTR Bathtub Gondola w/Load, PROCOR #102680 HO RTR Bathtub Gondola w/Load, PROCOR #1 (3)

HO RTR Bathtub Gondola w/Load, PROCOR #3 (3)

\$34.98 Individual SRP \$99.98 3-Pack SRP



ATH29614

HO RTR Bathtub Gondola w/Load, PROCOR #2 (3)

ATH29615



HO Bathtub Gondola w/Load

Announced 9.27.19 Orders Due: 10.25.19

ETA: September 2020

David J Joseph Co.







ATH29616 HO RTR Bathtub Gondola w/Load, DJJX #1105 ATH29617 HO RTR Bathtub Gondola w/Load, DJJX #1 (3) ATH29618 HO RTR Bathtub Gondola w/Load, DJJX #2 (3) ATH29619 HO RTR Bathtub Gondola w/Load, DJJX #3 (3)



Wisconsin Public Service







Era: 1991+

ATH29621 HO RTR Bathtub Gondola w/Load, WPSX #1 (3) ATH29622 HO RTR Bathtub Gondola w/Load, WPSX #2 (3) HO RTR Bathtub Gondola w/Load, WPSX #3 (3) ATH29623

Sultran







PRIMED FOR

GRIME

#Ready2Rust

Fra: 2005+

HO RTR Bathtub Gondola w/Load, SULX #1 (3) ATH29625 ATH29626 HO RTR Bathtub Gondola w/Load, SULX #2 (3) HO RTR Bathtub Gondola w/Load, SULX #3 (3) ATH29627

All Road Names

PROTOTYPE AND BACKGROUND INFO:

With the advent of rotary dumpers, the bathtub gondola allowed the railroads to haul more bulk cargo per carload than conventional open top hoppers. The absence of unloading gates and other appliances that affect internal capacity allowed for additional capacity per car. This improved transportation efficiency for these assigned service cars. The term "Bathtub" gondola is due to the internal shape of the car.

MODEL FEATURES:

- · Separately applied grab irons, end ladders, and brake wheel
- · Weighted for trouble free operation
- · Roller bearing trucks with 36" machined metal wheels and RP25 contours operate on all popular brands of track
- · Body mounted McHenry operating scale knuckle couplers
- · Minimum radius: 18"

PRIMED FOR GRIME MODELS FEATURE:

- Duplicated look and feel of "In Service" equipment: "Tattered and Torn" just like the real thing
- · Faded base colors matched to the prototype
- · Patches applied and shaped per road number matching each corresponding side to the prototype
- · Perfect starting point for adding grime and rust

\$34.98 Individual SRP \$99.98 3-Pack SRP





· Rubber MU hoses for durability

· First time with all-new LED lighting 1st time sound version offered

nose mounted MU receptical


· 1st time with late era nose and eyebrow grabs plus

HO EMD F-Unit Diesel

Rio Grande*

Announced 9.27.19

Orders Due: 10.25.19



Era: 1970s-1980s



Without Sound

ATHG12346

HO F9B, D&RGW #5763

With Sound ATHG12446

HO F9B w/DCC & Sound, D&RGW #5763

NEW FEATURES FOR DRGW F9 A/B IN THIS ANNOUNCEMENT:

#5763

- · 3rd unit of Rio Grande Zephyr F9 set
- · Steam Generator
- Spark Arrestors
- · Ladder grab mounted on roof

w/o Sound \$199.98srp With Sunami Sound \$289.98srp



Without Sound

ATHG12345 HO F9 A/B, D&RGW #5771/5762 ATHG12347 HO F9 A/B, D&RGW #5774/5772

With Sound

ATHG12445 HO F9 A/B w/DCC & Sound, D&RGW #5771/5762 ATHG12447 HO F9 A/B w/DCC & Sound, D&RGW #5774/5772

A & B-unit sets

- · Last Rio Grande F units in service
- · Operated on Rio Grande Zephyr and Ski Train
- · B-units equipped with steam generators
- · Ladder grabs mounted on the roof
- · Spark arrestors on 5771 & 5762. Standard exhaust stacks on 5774 & 5772
- Nose MU receptacle on 5771

w/o Sound \$379.98srp With Sunami Sound \$559.98srp

* Union Pacific Licensed Product





Announced 9.27.19

Orders Due: 10.25.19 ETA: September 2020

Milwaukee Road



Era 1970s-1980s Without Sound ATHG12333

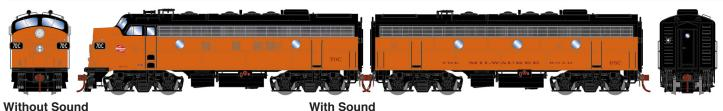
HO F7A. MILW #69C

With Sound ATHG12433

HO F7A w/DCC & Sound, MILW #69C

w/o Sound \$199.98srp With Isunami Sound \$289.98srp

ATHG12434



Without Sound

ATHG12334 HO F7 A/B, MILW #70C/68C HO F7 A/B, MILW #118A/119B ATHG12335

ATHG12435

- F7A-Units · "Eyebrow" grabs
- · Dual single-chime horns
- · Kick plates

HO F7 A/B w/DCC & Sound, MILW #70C/68C HO F7 A/B w/DCC & Sound, MILW #118A/119B

- · Rear roof corner grab
- · Emergency "Big Hole" light; activated when E-stop button is pressed on DCC+Sound version only.

MILW FEATURES: · Freight units without steam generators

- 36" dynamic brake fan
- Hostler "backup" light on blind ends

· Ladder rest grabs

w/o Sound \$379.98srp With Sunami Sound \$559.98srp

Southern Pacific/Cotton Belt*



Fra 1959-late 1960s

Without Sound

ATHG12336 HO F7A, SP #6378 ATHG12338 HO F7A. SSW #947 With Sound

ATHG12436 ATHG12438 HO F7A w/DCC & Sound, SP #6378 HO F7A w/DCC & Sound. SSW #947



SSW features nose door without light, full skirts

w/o Sound \$199.98srp With Sunami Sound \$289.98srp



Without Sound

ATHG12337 HO F7 A/B, SP #6382/8295

With Sound

ATHG12437 HO F7 A/B w/DCC & Sound, SP #6382/8295

#6382, #8295 F7A & B-unit sets

- First time in Genesis: 1958-painted Grey & Scarlet with Gothic style lettering
- · B unit equipped with steam generator
- 3 or 5 chime horn as appropriate
- · SP features upper gyralight & lower headlight, cut skirts

w/o Sound \$379.98srp With Isunami

Sound \$559.98_{SRP}

These items are subject to Horizon's MAP policy * Union Pacific Licensed Product





Announced 9.27.19

Orders Due: 10.25.19 ETA: September 2020

Northern Pacific



Era Late 1950s-1970

Without Sound ATHG12339

HO F5A, NP #6051A

With Sound

ATHG12439

HO F5A w/DCC & Sound, NP #6051A

w/o Sound \$199.98srp With Sunami Sound \$289.98srp



Without Sound

ATHG12340 HO F7 A/B, NP #6015A/6015B ATHG12341 HO F7 A/B. NP #6019A/6019B

With Sound

HO F7 A/B w/DCC & Sound, NP #6015A/6015B ATHG12440 ATHG12441 HO F7 A/B w/DCC & Sound, NP #6019A/6019B

NP FEATURES:

- · Spark Arrestors
- Winterization hatch
- · Dual lights with upper gyralight (effect on DCC+Sound version only)
- · Single chime or 3-chime horns as appropriate
- Additional grab irons on engineer's side of nose
- · Nose MU receptacle

w/o Sound \$379.98srp With Isunami Sound \$559.98srp

Burlington Northern





Era 1970-mid 1970s+

Without Sound

ATHG12342 HO F7A, BN #710 HO F7B, BN #737 ATHG12343

With Sound

ATHG12442 HO F7A w/DCC & Sound, BN #710 ATHG12443 HO F7B w/DCC & Sound, BN #737

w/o Sound \$199.98srp With Sunami Sound \$289.98srp



Without Sound

ATHG12344 HO F7 A/B. BN #752/717

With Sound

ATHG12444 HO F7 A/B w/DCC & Sound, BN #752/717

Primed for Grime

BN FEATURES:

- · 1970 BN merger renumbering, with faded paint colors per prototypes
- · Single or 3-chime horns as appropriate
- Additional grab irons on engineer's side of nose
- Headlights replaced with dual sealed beam lights top and bottom. (Gyralight effect on DCC+Sound version only)

w/o Sound \$379.98srp With Isunami?





Announced 9.27.19

Orders Due: 10.25.19

ETA: September 2020

All Road Names

SOUND EQUIPPED MODELS ALSO FEATURE

- Onboard DCC decoder with SoundTraxx Tsunami2 decoder preinstalled
- · Sound units operate in both DC and DCC
- Individual sound boards installed in both A and B units (sound units only)
- · Engine, horn, and bell sounds work in DC
- · Some functions are limited in DC
- · All functions NMRA compatible in DCC mode
- Excellent low-speed operation
- Program a multiple unit (MU) lashup with lead unit only horn, bell, and lights
- Lighting effects such as beacons, Gyralight where prototypically accurate
- Many functions can be altered via Configuration Value (CV) changes
- · CV chart included in the box

EMD F-units were a line of diesel-electric locomotives produced between November 1939 and November 1960 by General Motors Electro-Motive Division and General Motors-Diesel Division. Final assembly for all F-units was at the GM-EMD plant at La Grange, Illinois and the GMDD plant in London, Ontario, Canada. They were sold to railroads throughout the United States, Canada, and Mexico.

Structurally, the locomotive was a carbody unit, with the body as the main load-bearing structure, designed like a bridge truss and covered with cosmetic panels. The so-called bulldog nose was a distinguishing feature of the locomotive's appearance, and made a lasting impression in the mind of the traveling public.

The F-units were the most successful "first generation" road (main line) diesel locomotives in North America, and were largely responsible for superseding steam locomotives in road freight service. Before this, diesel units were mostly only built as switcher locomotives, and only used in rail yards.

F-units were sometimes known as "covered wagons", due to the similarity in appearance of the roof of an F-unit to the canvas roof of a Conestoga wagon, an animal-drawn wagon used in the westward expansion of the United States during the late 18th and 19th centuries. When a train's locomotive consist included only F-units, the train would then be called a wagon train. These two usages are still popular with the railfan community.

This page is based on the copyrighted Wikipedia article "EMD F-unit" https://en.wikipedia.org/wiki/EMD_F-unit; it is used under the Creative Commons Attribution-ShareAlike 3.0 Unported License (CC-BY-SA http://en.wikipedia.org/wiki/WP:CCBYSA). You may redistribute it, verbatim or modified, providing that you comply with the terms of the CC-BY-SA.

LOCOMOTIVE FEATURES:

- · All units are powered
- Factory installed SoundTraxx Tsunami2 sound and DCC decoder (DCC+sound units only)
- DCC+Sound models are "dual mode" and will operate under both DCC and DC
- Directional constant lighting; headlight brightness remains constant
- Scaled from prototype resources including drawings, field measurements, photographs, and more
- · Fully-assembled and ready-to-run
- · Accurately-painted and printed paint schemes
- Separately applied photo etched metal and injection molded detail parts
- · Cab interior
- · Coupler cut levers
- MU hoses
- · Trainline hose
- · Windshield wipers
- · Lift rings
- · Wire grab irons
- Detailed fuel tank with fuel fillers, fuel gauges, breather pipes, and retention tanks
- Sander lines
- Body mounted McHenry scale knuckle couplers Kadee compatible
- DCC-ready Non-sound version features 21-pin NEM DCC plug
- Genesis driveline with 5-pole skew wound motor, precision machined flywheels, and multi-link drivetrain for trouble free operation
- All-wheel drive with precision gears for smooth and quiet operation
- · All-wheel electrical pickup provides reliable current flow
- · Wheels with RP25 contours operate on all popular brands of track
- LEDs for realistic appearance
- Blomberg-B trucks
- Heavy die-cast frame for greater traction and more pulling power



- Packaging securely holds for the model for safe storage
- · Replacement parts available
- · Minimum radius: 18"

PRIMED FOR GRIME MODELS FEATURE:

 Duplicated look and feel of "In Service" equipment; "Tattered and Torn" just like the real thing



Faded base colors matched to the prototype

#Ready2Rust

 Patches applied and shaped per road number matching each corresponding side to the prototype

Perfect starting point for adding grime and rust





Announced 9.27.19

Orders Due: 10.25.19 ETA: September 2020

Chicago, Burlington & Quincy







Era: Early 1950s+

Without Sound

ATHG78155 HO GP7, CBQ Black #218 HO GP7, CBQ Black #241 ATHG78156 ATHG78157 HO GP7, CBQ Black #250

With Sound

ATHG78255 ATHG78256 ATHG78257

HO GP7 w/DCC & Sound, CBQ Black #218 HO GP7 w/DCC & Sound, CBQ Black #241 HO GP7 w/DCC & Sound, CBQ Black #250

- **CB&Q FEATURES:**
- Signal lights front & rear (effect on DCC+Sound version only)
- Winterization hatch

- · Extended exhaust stacks
- · Watchman heater
- Dual speed recorders (where appropriate) •
- · #250 equipped with steam generator
- Dual single-chime horns on #218 and #241. #250 has a 3-chime horn.
- "Way of the Zephyrs" on engineer's side and "Everywhere West" on fireman's side

Chicago & North Western







Era: 1950s+

Without Sound

ATHG78150 HO GP7, CNW Pass. #1651 ATHG78151 HO GP7, CNW Pass. #1652 ATHG78152 HO GP7, CNW Pass. #1657

With Sound

HO GP7 w/DCC & Sound, CNW Pass. #1651 ATHG78250 ATHG78251 HO GP7 w/DCC & Sound, CNW Pass. #1652 ATHG78252 HO GP7 w/DCC & Sound, CNW Pass. #1657







Era: 1960s+

Without Sound ATHG78153

HO GP7, CNW Repaint #1653 HO GP7, CNW Repaint #1656 ATHG78154

With Sound

ATHG78253 ATHG78254

HO GP7 w/DCC & Sound, CNW Repaint #1653 HO GP7 w/DCC & Sound, CNW Repaint #1656

CNW FEATURES:

- · Dual service units
- Steam Generator
- "Torpedo Tube" air tanks
- Large fuel/water tank
- HEP / HEL cabinet at rear of hood
- · Front emergency signal light; (effect on DCC+Sound version only)
- Winterization hatch

#1653, #1656:

- Repainted (1960s) versions of GP7 class depicted above
- Details remain the same
- · Different masking of green/yellow paint on cab & battery boxes for each road number.





Announced 9.27.19

Orders Due: 10.25.19 ETA: September 2020

Weyerhaeuser







Era: 1970s+ Without Sound


ATHG78147 ATHG78148 ATHG78149


HO GP7, Weyerhaeuser Yellow #765 HO GP7, Weyerhaeuser Yellow #776 HO GP7, Weyerhaeuser Bicen. #309

With Sound ATHG78247

ATHG78248 ATHG78249

HO GP7 w/DCC & Sound, Weyerhaeuser #765 HO GP7 w/DCC & Sound, Weyerhaeuser #776 HO GP7 w/DCC & Sound, Weyerhaeuser #309







WEYERHAEUSER FEATURES:

#765 features: 3 chime horn, whip antenna, no dynamic brakes, cab mirrors, sunshades included in poly bag

#766 features: Dual horns, dual beacons (effect on DCC+Sound version only), no dynamic brakes, sunshades

#309 features: Special Bicentennial paint, cab-mounted beacon (flashes on DCC/sound version only), dynamic brakes, 3-chime horn, footboards, rain gutters on cab roof

enver & Rio Grande







Era: 1960s-1970s

Without Sound

ATHG78141 HO GP7, DRGW #5104 ATHG78142 HO GP7, DRGW #5107 HO GP7, DRGW #5108 ATHG78143 HO GP7, DRGW #5110 ATHG78144

With Sound

ATHG78241 ATHG78242 ATHG78243 ATHG78244 HO GP7 w/DCC & Sound, DRGW #5104 HO GP7 w/DCC & Sound, DRGW #5107

HO GP7 w/DCC & Sound, DRGW #5108 HO GP7 w/DCC & Sound, DRGW #5110

DRGW FEATURES:

- 5107 & 5108 equipped with spark arrestors
- · Red "reflectors" on frame
- · High-mounted MU stands
- · Footboard pilots

Rock Island







Without Sound

ATHG78145 HO GP7, RI Ex DRGW #4206 HO GP7, RI Ex DRGW #4209 ATHG78146

With Sound

ATHG78245 ATHG78246 HO GP7 w/DCC & Sound, RI Ex DRGW #4206 HO GP7 w/DCC & Sound, RI Ex DRGW #4209

CRIP FEATURES:

- Details remain the same
- Former DRGW units aquired in the early 1970s. Removed and plated-over dynamic brake fan per Rock Island practice
- · Patched DRGW logos & faded paint per





Announced 9.27.19

Orders Due: 10.25.19

ETA: September 2020

Wabash







Era: Early 1990s+

Without Sound

HO GP7, WAB Blue #450 ATHG78158 ATHG78159 HO GP7, WAB Blue #453 ATHG78160 HO GP7, WAB Blue #462 ATHG78161 HO GP7, WAB Blue #483

With Sound

ATHG78258 ATHG78259 ATHG78260 ATHG78261

HO GP7 w/DCC & Sound, WAB Blue #450 HO GP7 w/DCC & Sound, WAB Blue #453 HO GP7 w/DCC & Sound, WAB Blue #462 HO GP7 w/DCC & Sound, WAB Blue #483

WAB FEATURES:

- · 4 road numbers, each with unique details & paint variations.
- Per prototype road number: spark arrestors, air horns, winterization hatches, antennas, vents, pilots
- · Per protoype: silver or blue cab roof and different striping patterns

Norfolk & Western







Era: 1970s+

Without Sound

HO GP7, NW Ex WAB #3453 ATHG78162 HO GP7, NW Ex WAB #3462 ATHG78163

WAB FEATURES:

· Former Wabash units repainted into N&W. 3453 is the former Wabash 453, and 3462 is the

With Sound

ATHG78262 ATHG78263 HO GP7 w/DCC & Sound, NW Ex WAB #3453 HO GP7 w/DCC & Sound, NW Ex WAB #3462

former Wabash 462.

Spotting details remain the same.

Maine Central







Era: 1970s+

without Sound	
ATHG78164	HO GP7, MEC Gold #562
ATHG78165	HO GP7, MEC Gold #565
ATHG78166	HO GP7, MEC Gold #567
ΔTHG78167	HO GP7 MEC Gold #568

MEC FEATURES:

- First time in Genesis: MEC Harvest Gold scheme 567 & 568: Black on White number boards, roof Winterization hatch
- · 562 & 565: White on Black number boards, green paint on roof

With Sound

ATHG78264 ATHG78265 ATHG78266 ATHG78267

HO GP7 w/DCC & Sound, MEC Gold #562 HO GP7 w/DCC & Sound, MEC Gold #565

HO GP7 w/DCC & Sound, MEC Gold #567 HO GP7 w/DCC & Sound, MEC Gold #568

· Nose-mounted bell

· Spark arrestors

- · Pilots with removed footboards

· Late cut levers

is entirely yellow







Announced 9.27.19

Orders Due: 10.25.19 ETA: September 2020

All Road Names

SOUND EQUIPPED MODELS ALSO FEATURE:

- Onboard DCC decoder with SoundTraxx Tsunami2 sound
- Sound units operate in both DC and DCC
- Full DCC functions available when operated in DCC mode
- · Engine, horn, and bell sounds work in DC
- · All functions NMRA compatible in DCC mode
- Excellent Slow speed control
- · Operating lighting functions with F5 and/or F6
- Program a multiple unit (MU) lashup with lead unit only horn, bell, and lights
- Many functions can be altered via Configuration Value (CV) changes
- · CV chart included

PRIMED FOR GRIME MODELS FEATURE:

- Duplicated look and feel of "In Service" equipment; "Tattered and Torn" just like the real thing
- · Faded base colors matched to the prototype
- Patches applied and shaped per road number matching each corresponding side to the prototype
- · Perfect starting point for adding grime and rust



#Ready2Rust

PROTOTYPE INFO:

In 1949, EMD introduced the GP7. The basic design followed most diesel switchers with the addition of a short hood instead of an end-cab. The hoods were also full height to better accommodate the diesel engine and mechanical and electrical components.

In 1954 EMD upgraded the GP7 to become the 1,750 horsepower GP9. Externally, the first GP9s were virtually unchanged from the last GP7s. Later versions would include different louver arrangements and the last ones would come without the frame skirting. The GP9 was available with all of the fuel tank, steam generator, and dynamic brake options as the GP7, including "torpedo tube" air tanks mounted on the roof.

Many railroads chose to rebuild their GP7s and GP9s for continued service. Often times, it was cheaper to do this rather than purchasing brand-new locomotives.

LOCOMOTIVE FEATURES:

- Trainline and MU hoses
- Coupler cut levers
- · Drop steps unless noted
- · MU stands
- · "Nub" style walkway tread
- · Bell placement & type per prototype
- · Fine-scale handrails for scale appearance
- · Wire grab irons
- · Lift rings
- · Windshield wipers
- · See through cab windows and full cab interior
- · Etched metal radiator intake grilles and fan grilles
- · Air tanks mounted below sill unless noted
- Detailed fuel tank with fuel fillers, fuel gauges, breather pipes, and retention tanks
- · Blomberg-B trucks with appropriate bearing caps
- · Sander lines
- · Speed recorder unless noted
- Fully-assembled and ready-to-run
- DCC-ready features Quick Plug[™] plug-and-play technology with 21-pin NEM connector
- Scaled from prototype resources including drawings, field measurements, photographs, and more
- · Accurately-painted and printed paint schemes
- Body mounted McHenry operating scale knuckle couplers
- Genesis driveline with 5-pole skew wound motor, precision machined flywheels, and multi-link drivetrain for trouble free operation
- All-wheel drive with precision gears for smooth and quiet operation
- · All-wheel electrical pickup provides reliable current flow
- · Wheels with RP25 contours operate on all popular brands of track
- Bidirectional constant LED lighting so headlight brightness remains constant
- Heavy die-cast frame for greater traction and more pulling power
- Packaging securely holds the model for safe storage
- · Replacement parts available
- Minimum radius: 18"






Announced 9.27.19

Orders Due: 10.25.19 ETA: September 2020

Western Fruit Express



Era: 1965+




ATHG26771 HO 50' PC&F Welded Side Box w/10'6" Door, RBWX #64541 HO 50' PC&F Welded Side Box w/10'6" Door, RBWX #64557 ATHG26772 HO 50' PC&F Welded Side Box w/10'6" Door, RBWX #64558 ATHG26773 HO 50' PC&F Welded Side Box w/10'6" Door, RBWX #64660 ATHG26774



Burlington Northern





HO 50' PC&F Welded Side Box w/10'6" Door, RBBN #64539 ATHG26779 HO 50' PC&F Welded Side Box w/10'6" Door, RBBN #64544



ATHG26783

HO 50' PC&F Welded Side Box w/10'6" Door, RBBN #64546





Primed for Grime

HO 50' PC&F Welded Side Box w/10'6" Door, BN #749236 ATHG26775 HO 50' PC&F Welded Side Box w/10'6" Door, BN #749237 ATHG26776 HO 50' PC&F Welded Side Box w/10'6" Door, BN #749245 ATHG26777 ATHG26778 HO 50' PC&F Welded Side Box w/10'6" Door, BN #749268





Announced 9.27.19

Orders Due: 10.25.19

ETA: September 2020

Evergreen Freight Car Corp.







ATHG26795 HO 50' PC&F Riveted Side Box w/10'6" Door, EFCX #1001 HO 50' PC&F Riveted Side Box w/10'6" Door, EFCX #2256 ATHG26797 HO 50' PC&F Riveted Side Box w/10'6" Door, EFCX #2450 ATHG26798 HO 50' PC&F Riveted Side Box w/10'6" Door, EFCX #2777

Southern Pacific*



Era: 1979+



HO 50' PC&F Riveted Side Box w/10'6" Door, SP Small Herald #290241 HO 50' PC&F Riveted Side Box w/10'6" Door, SP Small Herald #290246 HO 50' PC&F Riveted Side Box w/10'6" Door, SP Small Herald #290924



Era: 1979+



ATHG26792 ATHG26793 ATHG26794

ATHG26790

ATHG26791

HO 50' PC&F Riveted Side Box w/10'6" Door, SP Hydra Cushion #290022 HO 50' PC&F Riveted Side Box w/10'6" Door, SP Hydra Cushion #291079 HO 50' PC&F Riveted Side Box w/10'6" Door, SP Hydra Cushion #291368

SP FEATURES:

- First time B-70-38. These cars were purchased second hand from EFCX (Evergreen Freight Car Corp.) in 1978-79
- · Without distinctive "Load Divider" heralds
- Repainted with either a small "CUSHION-CAR" or large "HYDRA-CUSHION" herald

Missouri Kansas Texas*



Era: 1966+











Announced 9.27.19

Orders Due: 10.25.19 ETA: September 2020

Great Northern



Era: 1965+



ATHG26784 HO 50' PC&F Welded Side Box w/10'6" Door, GN #200016 ATHG26785 HO 50' PC&F Welded Side Box w/10'6" Door, GN #200029 ATHG26786 HO 50' PC&F Welded Side Box w/10'6" Door, GN #200046 ATHG26787 HO 50' PC&F Welded Side Box w/10'6" Door, GN #200047



#Ready2Rust Primed for Grime ATHG26788

HO 50' PC&F Welded Side Box w/10'6" Door, GN #200017

Washington Central



Fra: 1990s-





HO 50' PC&F Riveted Side Box w/10'6" Door, WCRC #10121 HO 50' PC&F Riveted Side Box w/10'6" Door, WCRC #10123 HO 50' PC&F Riveted Side Box w/10'6" Door, WCRC #10126 HO 50' PC&F Riveted Side Box w/10'6" Door, WCRC #10127

All Road Names

GENESIS FREIGHT CAR FEATURES:

- · Fully-assembled and ready-to-run out of the box
- · Accurately painted and printed for prototypical realism
- · Highly-detailed, injection-molded body
- · Separate wireform grab irons, etched metal coupler platforms
- · Coupler lift bars, trainline hoses, brake hoses, and hardware
- · Full underframe detail: air brake reservoir, control valve, and brake cylinder with plumbing and brake rod details
- Trucks with animated rotating bearing caps
- · Machined metal wheels with RP25 contours operate on all popular brands of track
- · Weighted for trouble-free operation
- · Body-mounted, McHenry operating scale knuckle couplers
- · Window packaging for easy viewing, plus interior plastic blister safely holds the model for convenient storage
- · Replacement parts available
- · Multiple road numbers

FREIGHT CAR FEATURES:

- Riveted or welded body per prototype
- · New road numbers and paint schemes
- · Fully detailed full cushion underframe
- · Separately applied door closure rods, side ladders, metal grab irons and etched metal end platforms
- 70-Ton roller bearing trucks
- · Era: early 1960s to present
- · Minimum radius: 18"
- · Recommended radius: 22"

PRIMED FOR GRIME MODELS FEATURE:

- Duplicated look and feel of "In Service" equipment; "Tattered and Torn" just like the real thing
- · Faded base colors matched to the prototype
- #Ready2Rust · Patches applied and shaped per road number matching each corresponding side to the prototype
- · Perfect starting point for adding grime and rust





These items are subject to Horizon's MAP policy



HO Bathtub Gondola w/Load

Announced 9.27.19

Orders Due: 10.25.19 ETA: September 2020

CP Rail





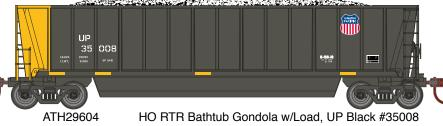


Era: 1978+

HO RTR Bathtub Gondola w/Load, CP Black #799677 ATH29600 ATH29601 HO RTR Bathtub Gondola w/Load, CP Black #1 (3) ATH29602 HO RTR Bathtub Gondola w/Load, CP Black #2 (3) ATH29603 HO RTR Bathtub Gondola w/Load, CP Black #3 (3)

Union Pacific*








Era: 2005+

ATH29605 HO RTR Bathtub Gondola w/Load, UP Black #1 (3) ATH29606 HO RTR Bathtub Gondola w/Load, UP Black #2 (3) HO RTR Bathtub Gondola w/Load, UP Black #3 (3) ATH29607









Era: 2005+

ATH29609 HO RTR Bathtub Gondola w/Load, UP MOW Green #1 (3) ATH29610 HO RTR Bathtub Gondola w/Load, UP MOW Green #2 (3) HO RTR Bathtub Gondola w/Load, UP MOW Green #3 (3) ATH29611

Procor





ATH29612

HO RTR Bathtub Gondola w/Load, PROCOR #102680



Era: 1980-

ATH29613 HO RTR Bathtub Gondola w/Load, PROCOR #1 (3) ATH29614 HO RTR Bathtub Gondola w/Load, PROCOR #2 (3) ATH29615 HO RTR Bathtub Gondola w/Load, PROCOR #3 (3)

\$34.98 Individual SRP \$99.98 3-Pack SRP





HO Bathtub Gondola w/Load

Announced 9.27.19 Orders Due: 10.25.19

ETA: September 2020

David J Joseph Co.







ATH29616 HO RTR Bathtub Gondola w/Load, DJJX #1105 ATH29617 HO RTR Bathtub Gondola w/Load, DJJX #1 (3) ATH29618 HO RTR Bathtub Gondola w/Load, DJJX #2 (3) ATH29619 HO RTR Bathtub Gondola w/Load, DJJX #3 (3)



Wisconsin Public Service







Era: 1991+

ATH29621 HO RTR Bathtub Gondola w/Load, WPSX #1 (3) ATH29622 HO RTR Bathtub Gondola w/Load, WPSX #2 (3) HO RTR Bathtub Gondola w/Load, WPSX #3 (3) ATH29623

Sultran







PRIMED FOR

GRIME

#Ready2Rust

Fra: 2005+

HO RTR Bathtub Gondola w/Load, SULX #1 (3) ATH29625 ATH29626 HO RTR Bathtub Gondola w/Load, SULX #2 (3) HO RTR Bathtub Gondola w/Load, SULX #3 (3) ATH29627

All Road Names

PROTOTYPE AND BACKGROUND INFO:

With the advent of rotary dumpers, the bathtub gondola allowed the railroads to haul more bulk cargo per carload than conventional open top hoppers. The absence of unloading gates and other appliances that affect internal capacity allowed for additional capacity per car. This improved transportation efficiency for these assigned service cars. The term "Bathtub" gondola is due to the internal shape of the car.

MODEL FEATURES:

- · Separately applied grab irons, end ladders, and brake wheel
- · Weighted for trouble free operation
- · Roller bearing trucks with 36" machined metal wheels and RP25 contours operate on all popular brands of track
- · Body mounted McHenry operating scale knuckle couplers
- · Minimum radius: 18"

PRIMED FOR GRIME MODELS FEATURE:

- Duplicated look and feel of "In Service" equipment: "Tattered and Torn" just like the real thing
- · Faded base colors matched to the prototype
- · Patches applied and shaped per road number matching each corresponding side to the prototype
- · Perfect starting point for adding grime and rust







Announced 9.27.19

Orders Due: 10.25.19

Norfolk Southern







Without DCC

With DCC Decoder

RND14633 HO GP38-2, NS Training 1st Responder #5642 RND16333 HO GP38-2 w/DCC Decoder, NS Training 1st Responder #5642

DCC-Ready \$149.98 SRP With NCE DCC Decoder \$184.98 SRP

WHAT'S NEW WITH ROUNDHOUSE GEEPS!



New Feature - Solid pilot face with screw mounted coupler pockets on both ends



New Feature - LED Headlights and Improved rear numberboards



New Option - Full featured 8-function 21-pin NCE DCC Decoder

Canadian Pacific



Without DCC RND14629



HO GP38-2, CP New Beaver #4405

With DCC Decoder RND16329 HC

HO GP38-2 w/DCC Decoder, CP New Beaver #4405



Without DCC RND14630 RND14631

RND14632

HO GP38-2, CP #4424 HO GP38-2, CP #4427 HO GP38-2, CP #4446



With DCC Decoder

RND16330 HO GP38-2 w/DCC Decoder, CP #4424 RND16331 HO GP38-2 w/DCC Decoder, CP #4427 RND16332 HO GP38-2 w/DCC Decoder, CP #4446





Announced 9.27.19

Orders Due: 10.25.19 ETA: September 2020

CIT Rail Leasing





Era: 2005+

Without DCC RND14634

RND14635 RND14636 HO GP38-2, CITX Large Logo #401 HO GP38-2, CITX Large Logo #403 HO GP38-2, CITX Large Logo #414

With DCC Decoder

RND16334 HO GP38-2 w/DCC Decoder, CITX Large Logo #401 RND16335 HO GP38-2 w/DCC Decoder, CITX Large Logo #403 RND16336 HO GP38-2 w/DCC Decoder, CITX Large Logo #414

Rail America (Huron & Eastern)





Era: 1989+

Without DCC


RND14637 RND14638 RND14639 HO GP38-2, HESR #3865 HO GP38-2, HESR #3867 HO GP38-2, HESR #3868

With DCC Decoder

RND16337 HO GP38-2 w/DCC Decoder, HESR #3865 RND16338 HO GP38-2 w/DCC Decoder, HESR #3867 RND16339 HO GP38-2 w/DCC Decoder, HESR #3868







Era: 1989+

Without DCC

RND14640 HO GP38-2, HESR #3866

With DCC Decoder

RND16340 HO GP38-2 w/DCC Decoder, HESR #3866





Announced 9.27.19

Orders Due: 10.25.19

ETA: September 2020

RJ Corman





Without DCC

RND14641 HO GP38-2, RJC #7697 RND14642 HO GP38-2, RJC #7709 RND14643 HO GP38-2, RJC #7908

With DCC Decoder

RND16341 HO GP38-2 w/DCC Decoder, RJC #7697 RND16342 HO GP38-2 w/DCC Decoder, RJC #7709 RND16343 HO GP38-2 w/DCC Decoder, RJC #7908

Farmrail







Era: 2000+

Without DCC

RND14644 HO GP38-2, GNBC Farmrail #2309 RND14645 HO GP38-2, GNBC Farmrail #2314 RND14646 HO GP38-2, GNBC Farmrail #2675

With DCC Decoder

RND16344 HO GP38-2 w/DCC Decoder, GNBC Farmrail #2309 RND16345 HO GP38-2 w/DCC Decoder, GNBC Farmrail #2314 RND16346 HO GP38-2 w/DCC Decoder, GNBC Farmrail #2675

All Road Names

PROTOTYPE AND BACKGROUND INFO:

The GP38-2 series of locomotives were some of EMD's most successful designs. Produced from 1970s to mid 1980s the GP38-2 and GP50 were quickly found in many different tasks of the railroad. From switching to pulling high priority freight trains across country, these versatile locomotives could be seen all over North America. Many of these locomotives are now being rebuilt with ecologically sound emission control for higher population centers. A new era emerges as technology meets proven reliability for these EMD products.

Athearn brings these representative locomotives alongside regular freight trains that were commonplace. Sharing the new golden age of railroading!

LOCOMOTIVE FEATURES:

- · Factory installed Celcon handrails
- · Individually applied wire formed grab irons
- 5-pole motor with precision-machined flywheels and multi-link drive train for trouble free operation
- · See-through cab windows
- DCC Ready 21-pin NEM plug
- · LED Illuminated front and rear headlights
- Nickel plated, blackened machined wheels
- Wheels with RP25 contours operate on all popular brand of track
- Replacement parts available including motor brushes

DCC:	Ready
Sound:	No
Minimum Age Recommendation:	14 years
Experience Level:	Beginner
Recommended Environment:	Indoor





Announced 9.27.19

Orders Due: 10.25.19

Norfolk Southern







Without DCC

With DCC Decoder

RND14633 HO GP38-2, NS Training 1st Responder #5642 RND16333 HO GP38-2 w/DCC Decoder, NS Training 1st Responder #5642

DCC-Ready \$149.98 SRP With NCE DCC Decoder \$184.98 SRP



New Feature - Solid pilot face with screw mounted coupler pockets on both ends



New Feature - LED Headlights and Improved rear numberboards



New Option - Full featured 8-function 21-pin NCE DCC Decoder

Canadian Pacific



Without DCC RND14629



HO GP38-2, CP New Beaver #4405

With DCC Decoder

RND16329 HO GP38-2 w/DCC Decoder, CP New Beaver #4405



Without DCC RND14630

HO GP38-2, CP #4424 RND14631 HO GP38-2, CP #4427 RND14632 HO GP38-2, CP #4446



With DCC Decoder

RND16330 HO GP38-2 w/DCC Decoder, CP #4424 RND16331 HO GP38-2 w/DCC Decoder, CP #4427 RND16332 HO GP38-2 w/DCC Decoder, CP #4446





Announced 9.27.19

Orders Due: 10.25.19 ETA: September 2020

CIT Rail Leasing





Era: 2005+

Without DCC RND14634

RND14635 RND14636

HO GP38-2, CITX Large Logo #401 HO GP38-2, CITX Large Logo #403 HO GP38-2, CITX Large Logo #414 With DCC Decoder

RND16334 HO GP38-2 w/DCC Decoder, CITX Large Logo #401 RND16335 HO GP38-2 w/DCC Decoder, CITX Large Logo #403 RND16336 HO GP38-2 w/DCC Decoder, CITX Large Logo #414

Rail America (Huron & Eastern)





Without DCC

RND14637 RND14638 RND14639

HO GP38-2. HESR #3865 HO GP38-2, HESR #3867 HO GP38-2, HESR #3868 With DCC Decoder

RND16337 HO GP38-2 w/DCC Decoder, HESR #3865 HO GP38-2 w/DCC Decoder, HESR #3867 RND16338 RND16339 HO GP38-2 w/DCC Decoder, HESR #3868







Without DCC

RND14640 HO GP38-2, HESR #3866

With DCC Decoder

RND16340 HO GP38-2 w/DCC Decoder, HESR #3866





Announced 9.27.19

Orders Due: 10.25.19

ETA: September 2020

RJ Corman





Without DCC


RND14641 HO GP38-2, RJC #7697 RND14642 HO GP38-2, RJC #7709 RND14643 HO GP38-2, RJC #7908

With DCC Decoder

RND16341 HO GP38-2 w/DCC Decoder, RJC #7697 RND16342 HO GP38-2 w/DCC Decoder, RJC #7709 RND16343 HO GP38-2 w/DCC Decoder, RJC #7908

Farmrail







Era: 2000+

Without DCC

RND14644 HO GP38-2, GNBC Farmrail #2309 RND14645 HO GP38-2, GNBC Farmrail #2314 RND14646 HO GP38-2, GNBC Farmrail #2675

With DCC Decoder

RND16344 HO GP38-2 w/DCC Decoder, GNBC Farmrail #2309 RND16345 HO GP38-2 w/DCC Decoder, GNBC Farmrail #2314 RND16346 HO GP38-2 w/DCC Decoder, GNBC Farmrail #2675

All Road Names

PROTOTYPE AND BACKGROUND INFO:

The GP38-2 series of locomotives were some of EMD's most successful designs. Produced from 1970s to mid 1980s the GP38-2 and GP50 were quickly found in many different tasks of the railroad. From switching to pulling high priority freight trains across country, these versatile locomotives could be seen all over North America. Many of these locomotives are now being rebuilt with ecologically sound emission control for higher population centers. A new era emerges as technology meets proven reliability for these EMD products.

Athearn brings these representative locomotives alongside regular freight trains that were commonplace. Sharing the new golden age of railroading!

LOCOMOTIVE FEATURES:

- · Factory installed Celcon handrails
- · Individually applied wire formed grab irons
- 5-pole motor with precision-machined flywheels and multi-link drive train for trouble free operation
- · See-through cab windows
- DCC Ready 21-pin NEM plug
- · LED Illuminated front and rear headlights
- · Nickel plated, blackened machined wheels
- Wheels with RP25 contours operate on all popular brand of track
- Replacement parts available including motor brushes

DCC:	Ready
Sound:	No
Minimum Age Recommendation:	14 years
Experience Level:	Beginner
Recommended Environment:	Indoor





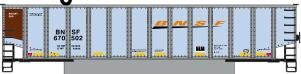
N Bethgon Coalporter

Announced 9.27.19

Orders Due: 10.25.19

ETA: September 2020

Burlington Northern Santa Fe



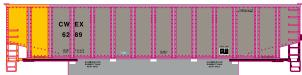
ATH25022 N Bethgon Coalporter w/Load, BNSF/Wedge #4(5) ATH25023 N Bethgon Coalporter w/Load, BNSF/Wedge #5(5) ATH25024 N Bethgon Coalporter w/Load, BNSF/Wedge #6(5)

Wisconsin Electric Power Company



ATH25028 N Bethgon Coalporter w/Load, WEPX #1 (5) ATH25029 N Bethgon Coalporter w/Load, WEPX #2 (5) ATH25030 N Bethgon Coalporter w/Load, WEPX #3 (5)

Commonwealth Edison



ATH25035 N Bethgon Coalporter w/Load, CWEX #1 (5) ATH25036 N Bethgon Coalporter w/Load, CWEX #2 (5) ATH25037 N Bethgon Coalporter w/Load, CWEX #3 (5)

ATH25042 N Bethgon Coalporter w/Load, CSX #1 (5) ATH25043 N Bethgon Coalporter w/Load, CSX #2 (5) ATH25044 N Bethgon Coalporter w/Load, CSX #3 (5)

General Electric Railcar Services



ATH25048 N Bethgon Coalporter w/Load, PNJX #1 (5) ATH25049 N Bethgon Coalporter w/Load, PNJX #2 (5) ATH25050 N Bethgon Coalporter w/Load, PNJX #3 (5)

MODEL FEATURES:

- · Fully assembled and ready for your layout
- Razor sharp printing and painting
- · Weighted for optimum performance
- · Machined 36" metal wheels
- NEW body mounted McHenry operating scale knuckle couplers
- · Interior plastic blister safely holds the model for convenient storage
- · Minimum radius: 10"


\$28.98 Individual SRP \$139.98 5-Pack SRP

Portland General Electric



ATH25025 N Bethgon Coalporter w/Load, PGEX #1 (5) ATH25026 N Bethgon Coalporter w/Load, PGEX #2 (5) ATH25027 N Bethgon Coalporter w/Load, PGEX #3 (5)

CSX




ATH25032 N Bethgon Coalporter w/Load, CSX/Black #4 (5) ATH25033 N Bethgon Coalporter w/Load, CSX/Black #5 (5) ATH25034 N Bethgon Coalporter w/Load, CSX/Black #6 (5)

Pennsylvania Power & Light Co.



ATH25038 N Bethgon Coalporter w/Load, PPLX #1 (5) ATH25039 N Bethgon Coalporter w/Load, PPLX #2 (5) ATH25040 N Bethgon Coalporter w/Load, PPLX #3 (5)

Detroit Edison



ATH25045 N Bethgon Coalporter w/Load, DEEX #4 (5) ATH25046 N Bethgon Coalporter w/Load, DEEX #5 (5) ATH25047 N Bethgon Coalporter w/Load, DEEX #6 (5)

Burlington Northern



ATH25055 N Bethgon Coalporter w/Load, BN/Black #534499 ATH25056 N Bethgon Coalporter w/Load, BN/Black #1 (5) ATH25057 N Bethgon Coalporter w/Load, BN/Black #2 (5)

Union Pacific*



ATH25052 N Bethgon Coalporter w/Load, UP/CMO #1 (5) ATH25053 N Bethgon Coalporter w/Load, UP/CMO #2 (5)

ATH25053 N Bethgon Coalporter w/Load, UP/CMO #2 (5) ATH25054 N Bethgon Coalporter w/Load, UP/CMO #3 (5)

* Union Pacific Licensed Product



· Rubber MU hoses for durability

· First time with all-new LED lighting 1st time sound version offered

nose mounted MU receptical


· 1st time with late era nose and eyebrow grabs plus

HO EMD F-Unit Diesel

Rio Grande*

Announced 9.27.19

Orders Due: 10.25.19



Era: 1970s-1980s



Without Sound

ATHG12346

HO F9B, D&RGW #5763

With Sound ATHG12446

HO F9B w/DCC & Sound, D&RGW #5763

NEW FEATURES FOR DRGW F9 A/B IN THIS ANNOUNCEMENT:

#5763

- · 3rd unit of Rio Grande Zephyr F9 set
- · Steam Generator
- Spark Arrestors
- · Ladder grab mounted on roof

w/o Sound \$199.98srp With Sunami Sound \$289.98srp



Without Sound

ATHG12345 HO F9 A/B, D&RGW #5771/5762 ATHG12347 HO F9 A/B, D&RGW #5774/5772

With Sound

ATHG12445 HO F9 A/B w/DCC & Sound, D&RGW #5771/5762 ATHG12447 HO F9 A/B w/DCC & Sound, D&RGW #5774/5772

A & B-unit sets

- · Last Rio Grande F units in service
- · Operated on Rio Grande Zephyr and Ski Train
- · B-units equipped with steam generators
- · Ladder grabs mounted on the roof
- · Spark arrestors on 5771 & 5762. Standard exhaust stacks on 5774 & 5772
- Nose MU receptacle on 5771

w/o Sound \$379.98srp With Sunami Sound \$559.98srp

* Union Pacific Licensed Product





Announced 9.27.19

Orders Due: 10.25.19 ETA: September 2020

Milwaukee Road



Without Sound ATHG12333


Era 1970s-1980s

HO F7A. MILW #69C

With Sound ATHG12433

HO F7A w/DCC & Sound, MILW #69C

w/o Sound \$199.98srp With Isunami Sound \$289.98srp



Without Sound

MILW FEATURES:

• 36" dynamic brake fan

ATHG12334 HO F7 A/B, MILW #70C/68C HO F7 A/B, MILW #118A/119B ATHG12335

· Freight units without steam generators

Hostler "backup" light on blind ends

ATHG12435

- F7A-Units · "Eyebrow" grabs
- · Dual single-chime horns
- · Kick plates

HO F7 A/B w/DCC & Sound, MILW #70C/68C HO F7 A/B w/DCC & Sound, MILW #118A/119B

- · Rear roof corner grab
- · Emergency "Big Hole" light; activated when E-stop button is pressed on DCC+Sound version only.

· Ladder rest grabs w/o Sound \$379.98srp With Sunami Sound \$559.98srp

ATHG12434

Southern Pacific/Cotton Belt*



Fra 1959-late 1960s

Without Sound

ATHG12336 HO F7A, SP #6378 ATHG12338 HO F7A. SSW #947 With Sound

ATHG12436 ATHG12438 HO F7A w/DCC & Sound, SP #6378 HO F7A w/DCC & Sound. SSW #947

COTTON BELT

SSW features nose door without light, full skirts

w/o Sound \$199.98srp With Sunami Sound \$289.98srp



Without Sound

ATHG12337 HO F7 A/B, SP #6382/8295

With Sound

ATHG12437 HO F7 A/B w/DCC & Sound, SP #6382/8295

#6382, #8295 F7A & B-unit sets

- First time in Genesis: 1958-painted Grey & Scarlet with Gothic style lettering
- · B unit equipped with steam generator
- 3 or 5 chime horn as appropriate
- · SP features upper gyralight & lower headlight, cut skirts

w/o Sound \$379.98srp With Isunami

Sound \$559.98_{SRP}

These items are subject to Horizon's MAP policy * Union Pacific Licensed Product





Announced 9.27.19

Orders Due: 10.25.19 ETA: September 2020

Northern Pacific



Era Late 1950s-1970

Without Sound ATHG12339

HO F5A, NP #6051A

With Sound

ATHG12439

HO F5A w/DCC & Sound, NP #6051A

w/o Sound \$199.98srp With Sunami Sound \$289.98srp



Without Sound

ATHG12340 HO F7 A/B, NP #6015A/6015B ATHG12341 HO F7 A/B. NP #6019A/6019B

With Sound

HO F7 A/B w/DCC & Sound, NP #6015A/6015B ATHG12440 ATHG12441 HO F7 A/B w/DCC & Sound, NP #6019A/6019B

NP FEATURES:

- · Spark Arrestors
- Winterization hatch
- · Dual lights with upper gyralight (effect on DCC+Sound version only)
- · Single chime or 3-chime horns as appropriate
- Additional grab irons on engineer's side of nose

#Ready2Rust

· Nose MU receptacle

w/o Sound \$379.98srp With Isunami Sound \$559.98srp

Burlington Northern







Without Sound

ATHG12342 HO F7A, BN #710 HO F7B, BN #737 ATHG12343

Primed for Grime With Sound

ATHG12442 HO F7A w/DCC & Sound, BN #710 ATHG12443 HO F7B w/DCC & Sound, BN #737

w/o Sound \$199.98srp With Sunami Sound \$289.98srp



Without Sound

ATHG12344 HO F7 A/B. BN #752/717

With Sound

ATHG12444 HO F7 A/B w/DCC & Sound, BN #752/717

Primed for Grime

BN FEATURES:

- · 1970 BN merger renumbering, with faded paint colors per prototypes
- · Single or 3-chime horns as appropriate
- Additional grab irons on engineer's side of nose
- Headlights replaced with dual sealed beam lights top and bottom. (Gyralight effect on DCC+Sound version only)

w/o Sound \$379.98srp With Isunami?





Announced 9.27.19

Orders Due: 10.25.19 ETA: September 2020

All Road Names

SOUND EQUIPPED MODELS ALSO FEATURE

- Onboard DCC decoder with SoundTraxx Tsunami2 decoder preinstalled
- · Sound units operate in both DC and DCC
- Individual sound boards installed in both A and B units (sound units only)
- · Engine, horn, and bell sounds work in DC
- · Some functions are limited in DC
- · All functions NMRA compatible in DCC mode
- Excellent low-speed operation
- Program a multiple unit (MU) lashup with lead unit only horn, bell, and lights
- Lighting effects such as beacons, Gyralight where prototypically accurate
- Many functions can be altered via Configuration Value (CV) changes
- · CV chart included in the box

EMD F-units were a line of diesel-electric locomotives produced between November 1939 and November 1960 by General Motors Electro-Motive Division and General Motors-Diesel Division. Final assembly for all F-units was at the GM-EMD plant at La Grange, Illinois and the GMDD plant in London, Ontario, Canada. They were sold to railroads throughout the United States, Canada, and Mexico.

Structurally, the locomotive was a carbody unit, with the body as the main load-bearing structure, designed like a bridge truss and covered with cosmetic panels. The so-called bulldog nose was a distinguishing feature of the locomotive's appearance, and made a lasting impression in the mind of the traveling public.

The F-units were the most successful "first generation" road (main line) diesel locomotives in North America, and were largely responsible for superseding steam locomotives in road freight service. Before this, diesel units were mostly only built as switcher locomotives, and only used in rail yards.

F-units were sometimes known as "covered wagons", due to the similarity in appearance of the roof of an F-unit to the canvas roof of a Conestoga wagon, an animal-drawn wagon used in the westward expansion of the United States during the late 18th and 19th centuries. When a train's locomotive consist included only F-units, the train would then be called a wagon train. These two usages are still popular with the railfan community.

This page is based on the copyrighted Wikipedia article "EMD F-unit" https://en.wikipedia.org/wiki/EMD_F-unit; it is used under the Creative Commons Attribution-ShareAlike 3.0 Unported License (CC-BY-SA http://en.wikipedia.org/wiki/WP:CCBYSA). You may redistribute it, verbatim or modified, providing that you comply with the terms of the CC-BY-SA.

LOCOMOTIVE FEATURES:

- · All units are powered
- Factory installed SoundTraxx Tsunami2 sound and DCC decoder (DCC+sound units only)
- DCC+Sound models are "dual mode" and will operate under both DCC and DC
- Directional constant lighting; headlight brightness remains constant
- Scaled from prototype resources including drawings, field measurements, photographs, and more
- · Fully-assembled and ready-to-run
- · Accurately-painted and printed paint schemes
- Separately applied photo etched metal and injection molded detail parts
- · Cab interior
- · Coupler cut levers
- MU hoses
- · Trainline hose
- · Windshield wipers
- · Lift rings
- · Wire grab irons
- Detailed fuel tank with fuel fillers, fuel gauges, breather pipes, and retention tanks
- Sander lines
- Body mounted McHenry scale knuckle couplers Kadee compatible
- DCC-ready Non-sound version features 21-pin NEM DCC plug
- Genesis driveline with 5-pole skew wound motor, precision machined flywheels, and multi-link drivetrain for trouble free operation
- All-wheel drive with precision gears for smooth and quiet operation
- · All-wheel electrical pickup provides reliable current flow
- · Wheels with RP25 contours operate on all popular brands of track
- · LEDs for realistic appearance
- Blomberg-B trucks
- Heavy die-cast frame for greater traction and more pulling power



- Packaging securely holds for the model for safe storage
- · Replacement parts available
- · Minimum radius: 18"

PRIMED FOR GRIME MODELS FEATURE:

 Duplicated look and feel of "In Service" equipment; "Tattered and Torn" just like the real thing



Faded base colors matched to the prototype

#Ready2Rust

 Patches applied and shaped per road number matching each corresponding side to the prototype

Perfect starting point for adding grime and rust

w/o Sound \$379.98srp With Isunami Sound \$559.98srp These items are subject to Horizon's MAP policy



Announced 9.27.19

Orders Due: 10.25.19 ETA: September 2020

Chicago, Burlington & Quincy







Era: Early 1950s+

Without Sound

ATHG78155 HO GP7, CBQ Black #218 HO GP7, CBQ Black #241 ATHG78156 ATHG78157 HO GP7, CBQ Black #250

With Sound

ATHG78255 ATHG78256 ATHG78257

HO GP7 w/DCC & Sound, CBQ Black #218 HO GP7 w/DCC & Sound, CBQ Black #241 HO GP7 w/DCC & Sound, CBQ Black #250

- **CB&Q FEATURES:**
- Signal lights front & rear (effect on DCC+Sound version only)
- Winterization hatch

- · Extended exhaust stacks
- · Watchman heater
- Dual speed recorders (where appropriate) •
- · #250 equipped with steam generator
- Dual single-chime horns on #218 and #241. #250 has a 3-chime horn.
- "Way of the Zephyrs" on engineer's side and "Everywhere West" on fireman's side

Chicago & North Western







Era: 1950s+

Without Sound

ATHG78150 HO GP7, CNW Pass. #1651 ATHG78151 HO GP7, CNW Pass. #1652 ATHG78152 HO GP7, CNW Pass. #1657

With Sound

HO GP7 w/DCC & Sound, CNW Pass. #1651 ATHG78250 ATHG78251 HO GP7 w/DCC & Sound, CNW Pass. #1652 ATHG78252 HO GP7 w/DCC & Sound, CNW Pass. #1657







Era: 1960s+

Without Sound ATHG78153

HO GP7, CNW Repaint #1653 HO GP7, CNW Repaint #1656 ATHG78154

With Sound

ATHG78253 ATHG78254

HO GP7 w/DCC & Sound, CNW Repaint #1653 HO GP7 w/DCC & Sound, CNW Repaint #1656

CNW FEATURES:

- · Dual service units
- Steam Generator
- "Torpedo Tube" air tanks
- Large fuel/water tank
- HEP / HEL cabinet at rear of hood
- · Front emergency signal light; (effect on DCC+Sound version only)
- Winterization hatch

#1653, #1656:

- Repainted (1960s) versions of GP7 class depicted above
- Details remain the same
- · Different masking of green/yellow paint on cab & battery boxes for each road number.





Announced 9.27.19

Orders Due: 10.25.19 ETA: September 2020

Weyerhaeuser







Era: 1970s+ Without Sound


ATHG78147 ATHG78148 ATHG78149


HO GP7, Weyerhaeuser Yellow #765 HO GP7, Weyerhaeuser Yellow #776 HO GP7, Weyerhaeuser Bicen. #309

With Sound ATHG78247

ATHG78248 ATHG78249

HO GP7 w/DCC & Sound, Weyerhaeuser #765 HO GP7 w/DCC & Sound, Weyerhaeuser #776 HO GP7 w/DCC & Sound, Weyerhaeuser #309







WEYERHAEUSER FEATURES:

#765 features: 3 chime horn, whip antenna, no dynamic brakes, cab mirrors, sunshades included in poly bag

#766 features: Dual horns, dual beacons (effect on DCC+Sound version only), no dynamic brakes, sunshades

#309 features: Special Bicentennial paint, cab-mounted beacon (flashes on DCC/sound version only), dynamic brakes, 3-chime horn, footboards, rain gutters on cab roof

enver & Rio Grande







Era: 1960s-1970s

Without Sound

ATHG78141 HO GP7, DRGW #5104 ATHG78142 HO GP7, DRGW #5107 HO GP7, DRGW #5108 ATHG78143 HO GP7, DRGW #5110 ATHG78144

With Sound

ATHG78241 ATHG78242 ATHG78243 ATHG78244 HO GP7 w/DCC & Sound, DRGW #5104 HO GP7 w/DCC & Sound, DRGW #5107

HO GP7 w/DCC & Sound, DRGW #5108 HO GP7 w/DCC & Sound, DRGW #5110

DRGW FEATURES:

- 5107 & 5108 equipped with spark arrestors
- · Red "reflectors" on frame
- · High-mounted MU stands
- · Footboard pilots

Rock Island







Without Sound

ATHG78145 HO GP7, RI Ex DRGW #4206 HO GP7, RI Ex DRGW #4209 ATHG78146

With Sound

ATHG78245 ATHG78246 HO GP7 w/DCC & Sound, RI Ex DRGW #4206 HO GP7 w/DCC & Sound, RI Ex DRGW #4209

CRIP FEATURES:

- Former DRGW units aquired in the early 1970s. Removed and plated-over dynamic brake fan
- Details remain the same

- per Rock Island practice
- · Patched DRGW logos & faded paint per





Announced 9.27.19

Orders Due: 10.25.19

ETA: September 2020

Wabash







Era: Early 1990s+

Without Sound

HO GP7, WAB Blue #450 ATHG78158 ATHG78159 HO GP7, WAB Blue #453 ATHG78160 HO GP7, WAB Blue #462 ATHG78161 HO GP7, WAB Blue #483

With Sound

ATHG78258 ATHG78259 ATHG78260 ATHG78261

HO GP7 w/DCC & Sound, WAB Blue #450 HO GP7 w/DCC & Sound, WAB Blue #453 HO GP7 w/DCC & Sound, WAB Blue #462 HO GP7 w/DCC & Sound, WAB Blue #483

WAB FEATURES:

- · 4 road numbers, each with unique details & paint variations.
- Per prototype road number: spark arrestors, air horns, winterization hatches, antennas, vents, pilots
- · Per protoype: silver or blue cab roof and different striping patterns

Norfolk & Western







Era: 1970s+

Without Sound

HO GP7, NW Ex WAB #3453 ATHG78162 HO GP7, NW Ex WAB #3462 ATHG78163

WAB FEATURES:

· Former Wabash units repainted into N&W. 3453 is the former Wabash 453, and 3462 is the

With Sound

ATHG78262 ATHG78263 HO GP7 w/DCC & Sound, NW Ex WAB #3453 HO GP7 w/DCC & Sound, NW Ex WAB #3462

former Wabash 462.

Spotting details remain the same.

Maine Central







Era: 1970s+

without Sound	
ATHG78164	HO GP7, MEC Gold #562
ATHG78165	HO GP7, MEC Gold #565
ATHG78166	HO GP7, MEC Gold #567
ΔTHG78167	HO GP7 MEC Gold #568

MEC FEATURES:

With Sound

ATHG78264 HO GP7 w/DCC & Sound, MEC Gold #562 ATHG78265 HO GP7 w/DCC & Sound, MEC Gold #565 ATHG78266 HO GP7 w/DCC & Sound, MEC Gold #567 ATHG78267 HO GP7 w/DCC & Sound, MEC Gold #568

- · 562 & 565: White on Black number boards, green paint on roof
- First time in Genesis: MEC Harvest Gold scheme 567 & 568: Black on White number boards, roof Winterization hatch
 - is entirely yellow
 - · Pilots with removed footboards
 - · Late cut levers
- · Nose-mounted bell
- · Spark arrestors





Announced 9.27.19

Orders Due: 10.25.19 ETA: September 2020

All Road Names

SOUND EQUIPPED MODELS ALSO FEATURE:

- Onboard DCC decoder with SoundTraxx Tsunami2 sound
- Sound units operate in both DC and DCC
- Full DCC functions available when operated in DCC mode
- · Engine, horn, and bell sounds work in DC
- · All functions NMRA compatible in DCC mode
- Excellent Slow speed control
- · Operating lighting functions with F5 and/or F6
- Program a multiple unit (MU) lashup with lead unit only horn, bell, and lights
- Many functions can be altered via Configuration Value (CV) changes
- · CV chart included

PRIMED FOR GRIME MODELS FEATURE:

- Duplicated look and feel of "In Service" equipment; "Tattered and Torn" just like the real thing
- · Faded base colors matched to the prototype
- Patches applied and shaped per road number matching each corresponding side to the prototype
- · Perfect starting point for adding grime and rust



#Ready2Rust

PROTOTYPE INFO:

In 1949, EMD introduced the GP7. The basic design followed most diesel switchers with the addition of a short hood instead of an end-cab. The hoods were also full height to better accommodate the diesel engine and mechanical and electrical components.

In 1954 EMD upgraded the GP7 to become the 1,750 horsepower GP9. Externally, the first GP9s were virtually unchanged from the last GP7s. Later versions would include different louver arrangements and the last ones would come without the frame skirting. The GP9 was available with all of the fuel tank, steam generator, and dynamic brake options as the GP7, including "torpedo tube" air tanks mounted on the roof.

Many railroads chose to rebuild their GP7s and GP9s for continued service. Often times, it was cheaper to do this rather than purchasing brand-new locomotives.

LOCOMOTIVE FEATURES:

- Trainline and MU hoses
- Coupler cut levers
- · Drop steps unless noted
- · MU stands
- · "Nub" style walkway tread
- · Bell placement & type per prototype
- · Fine-scale handrails for scale appearance
- · Wire grab irons
- · Lift rings
- · Windshield wipers
- · See through cab windows and full cab interior
- · Etched metal radiator intake grilles and fan grilles
- · Air tanks mounted below sill unless noted
- Detailed fuel tank with fuel fillers, fuel gauges, breather pipes, and retention tanks
- · Blomberg-B trucks with appropriate bearing caps
- Sander lines
- · Speed recorder unless noted
- Fully-assembled and ready-to-run
- DCC-ready features Quick Plug[™] plug-and-play technology with 21-pin NEM connector
- Scaled from prototype resources including drawings, field measurements, photographs, and more
- · Accurately-painted and printed paint schemes
- Body mounted McHenry operating scale knuckle couplers
- Genesis driveline with 5-pole skew wound motor, precision machined flywheels, and multi-link drivetrain for trouble free operation
- All-wheel drive with precision gears for smooth and quiet operation
- · All-wheel electrical pickup provides reliable current flow
- · Wheels with RP25 contours operate on all popular brands of track
- Bidirectional constant LED lighting so headlight brightness remains constant
- Heavy die-cast frame for greater traction and more pulling power
- Packaging securely holds the model for safe storage
- · Replacement parts available
- Minimum radius: 18"





Announced 9.27.19

Orders Due: 10.25.19

ETA: September 2020

Western Fruit Express







ATHG26771 HO 50' PC&F Welded Side Box w/10'6" Door, RBWX #64541 HO 50' PC&F Welded Side Box w/10'6" Door, RBWX #64557 ATHG26772 HO 50' PC&F Welded Side Box w/10'6" Door, RBWX #64558 ATHG26773 HO 50' PC&F Welded Side Box w/10'6" Door, RBWX #64660 ATHG26774

Burlington Northern

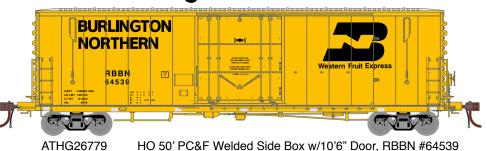


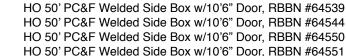
ATHG26780


ATHG26781

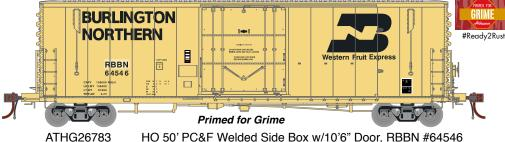
ATHG26782











HO 50' PC&F Welded Side Box w/10'6" Door, RBBN #64546







HO 50' PC&F Welded Side Box w/10'6" Door, BN #749236 ATHG26775 HO 50' PC&F Welded Side Box w/10'6" Door, BN #749237 ATHG26776 HO 50' PC&F Welded Side Box w/10'6" Door, BN #749245 ATHG26777 ATHG26778 HO 50' PC&F Welded Side Box w/10'6" Door, BN #749268





Announced 9.27.19

Orders Due: 10.25.19

ETA: September 2020

Evergreen Freight Car Corp.







ATHG26795 HO 50' PC&F Riveted Side Box w/10'6" Door, EFCX #1001 HO 50' PC&F Riveted Side Box w/10'6" Door, EFCX #2256 ATHG26797 HO 50' PC&F Riveted Side Box w/10'6" Door, EFCX #2450 ATHG26798 HO 50' PC&F Riveted Side Box w/10'6" Door, EFCX #2777

Southern Pacific*



Era: 1979+



HO 50' PC&F Riveted Side Box w/10'6" Door, SP Small Herald #290241 HO 50' PC&F Riveted Side Box w/10'6" Door, SP Small Herald #290246 HO 50' PC&F Riveted Side Box w/10'6" Door, SP Small Herald #290924



Era: 1979+



ATHG26792 ATHG26793 ATHG26794

ATHG26790

ATHG26791

HO 50' PC&F Riveted Side Box w/10'6" Door, SP Hydra Cushion #290022 HO 50' PC&F Riveted Side Box w/10'6" Door, SP Hydra Cushion #291079 HO 50' PC&F Riveted Side Box w/10'6" Door, SP Hydra Cushion #291368

SP FEATURES:

- First time B-70-38. These cars were purchased second hand from EFCX (Evergreen Freight Car Corp.) in 1978-79
- · Without distinctive "Load Divider" heralds
- Repainted with either a small "CUSHION-CAR" or large "HYDRA-CUSHION" herald

Missouri Kansas Texas*



Era: 1966+











Announced 9.27.19

Orders Due: 10.25.19 ETA: September 2020

Great Northern



Era: 1965+



ATHG26784 HO 50' PC&F Welded Side Box w/10'6" Door, GN #200016 ATHG26785 HO 50' PC&F Welded Side Box w/10'6" Door, GN #200029 ATHG26786 HO 50' PC&F Welded Side Box w/10'6" Door, GN #200046 ATHG26787 HO 50' PC&F Welded Side Box w/10'6" Door, GN #200047



#Ready2Rust Primed for Grime ATHG26788

HO 50' PC&F Welded Side Box w/10'6" Door, GN #200017

Washington Central



Fra: 1990s-





HO 50' PC&F Riveted Side Box w/10'6" Door, WCRC #10121 HO 50' PC&F Riveted Side Box w/10'6" Door, WCRC #10123 HO 50' PC&F Riveted Side Box w/10'6" Door, WCRC #10126 HO 50' PC&F Riveted Side Box w/10'6" Door, WCRC #10127

All Road Names

GENESIS FREIGHT CAR FEATURES:

- · Fully-assembled and ready-to-run out of the box
- · Accurately painted and printed for prototypical realism
- · Highly-detailed, injection-molded body
- · Separate wireform grab irons, etched metal coupler platforms
- · Coupler lift bars, trainline hoses, brake hoses, and hardware
- · Full underframe detail: air brake reservoir, control valve, and brake cylinder with plumbing and brake rod details
- Trucks with animated rotating bearing caps
- · Machined metal wheels with RP25 contours operate on all popular brands of track
- · Weighted for trouble-free operation
- · Body-mounted, McHenry operating scale knuckle couplers
- · Window packaging for easy viewing, plus interior plastic blister safely holds the model for convenient storage
- · Replacement parts available
- · Multiple road numbers

FREIGHT CAR FEATURES:

- Riveted or welded body per prototype
- · New road numbers and paint schemes
- · Fully detailed full cushion underframe
- · Separately applied door closure rods, side ladders, metal grab irons and etched metal end platforms
- 70-Ton roller bearing trucks
- · Era: early 1960s to present
- · Minimum radius: 18"
- · Recommended radius: 22"

PRIMED FOR GRIME MODELS FEATURE:

- Duplicated look and feel of "In Service" equipment; "Tattered and Torn" just like the real thing
- · Faded base colors matched to the prototype
- · Patches applied and shaped per road number matching each corresponding side to the prototype
- · Perfect starting point for adding grime and rust





